# NHWSB questionnaire for nursing home employers

Wednesday, March 13, 2024

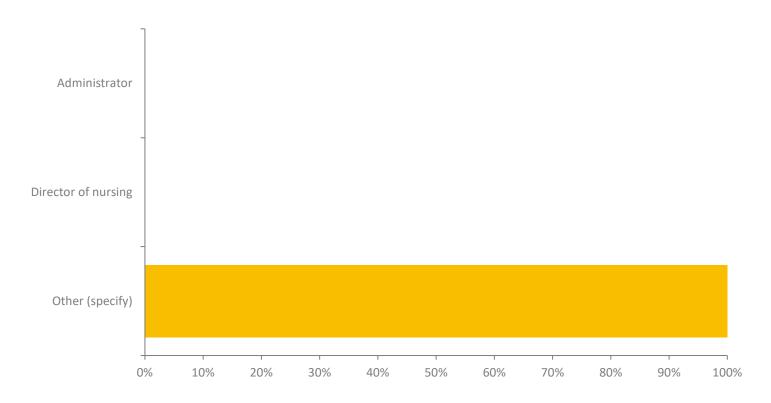
#### **69**

Total Responses

Date Created: Monday, December 04, 2023

Complete Responses: 69

# Q1: What is your job title?

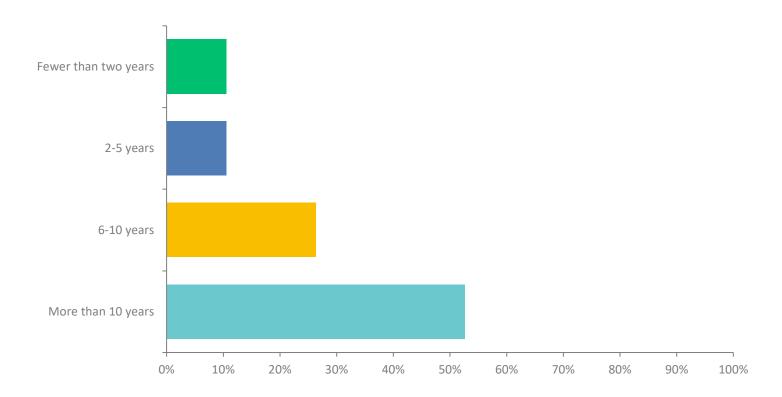




# Q1: What is your job title?

ANSWER CHOICES	RESPONSES	
Administrator	0%	0
Director of nursing	0%	0
Other (specify)	100%	19
TOTAL		19

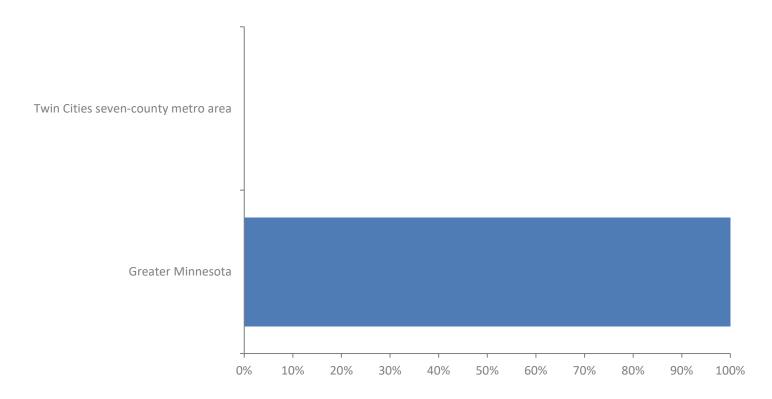
#### Q2: How long have you worked in long-term care?



### Q2: How long have you worked in long-term care?

ANSWER CHOICES	RESPONSES	
Fewer than two years	10.53%	2
2-5 years	10.53%	2
6-10 years	26.32%	5
More than 10 years	52.63%	10
TOTAL		19

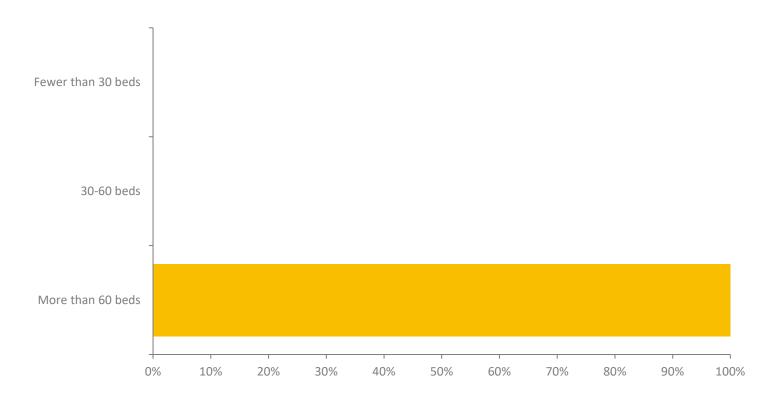
### Q3: Where is your nursing home located?



### Q3: Where is your nursing home located?

ANSWER CHOICES	RESPONSES	
Twin Cities seven-county metro area	0%	0
Greater Minnesota	100%	19
TOTAL		19

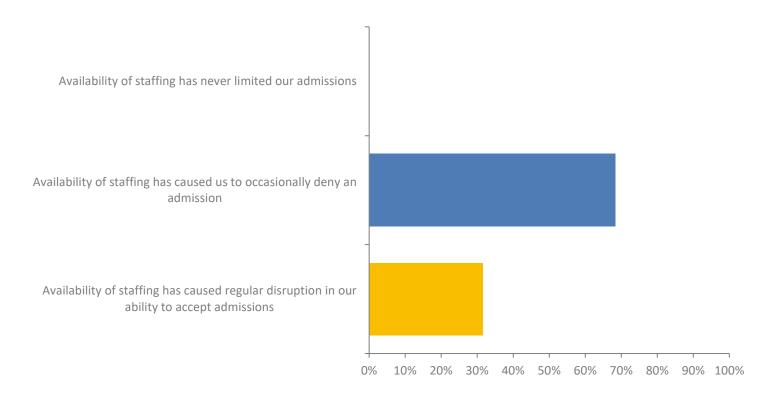
#### Q4: How many licensed beds do you have in service today?



### Q4: How many licensed beds do you have in service today?

ANSWER CHOICES	RESPONSES	
Fewer than 30 beds	0%	0
30-60 beds	0%	0
More than 60 beds	100%	19
TOTAL		19

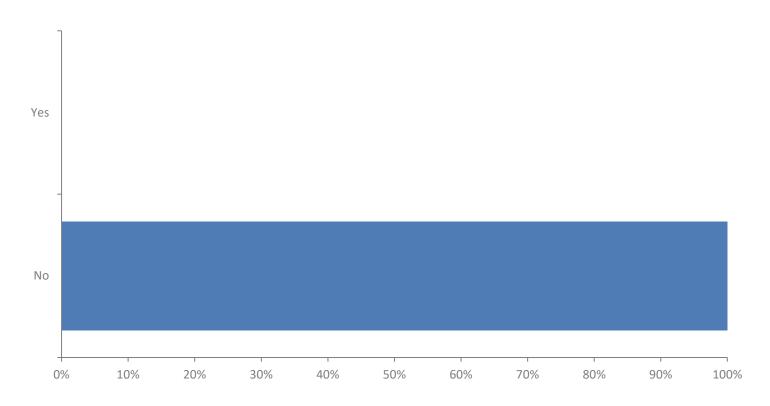
# Q5: During the past 12 months, how would you characterize your facility's ability to accept admissions due to availability of staff members?



# Q5: During the past 12 months, how would you characterize your facility's ability to accept admissions due to availability of staff members?

ANSWER CHOICES	RESPONSES	
Availability of staffing has never limited our admissions	0%	0
Availability of staffing has caused us to occasionally deny an admission	68.42%	13
Availability of staffing has caused regular disruption in our ability to accept admissions	31.58%	6
TOTAL		19

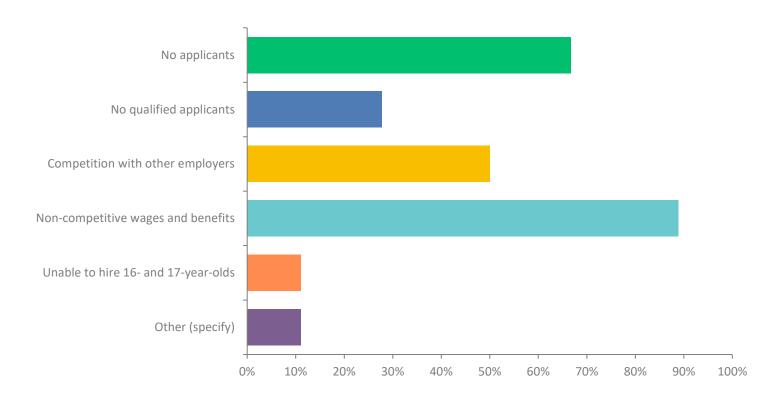
#### Q6: Are you able to hire the staff members you need?



### Q6: Are you able to hire the staff members you need?

ANSWER CHOICES	RESPONSES	
Yes	0%	0
No	100%	18
TOTAL		18

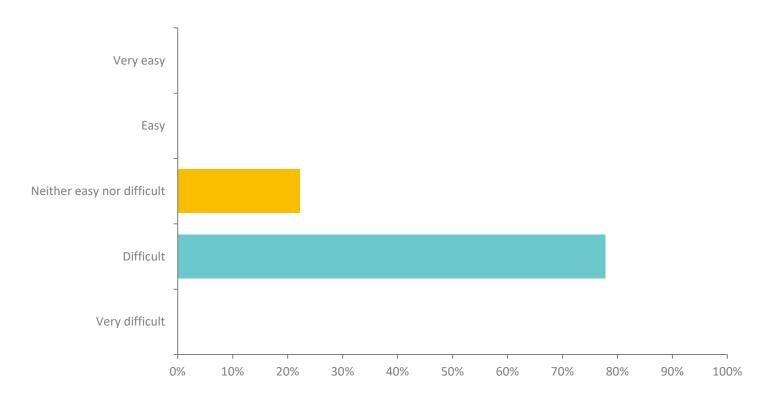
# Q7: Why are you not able to hire the staff members you need? (Select all that apply.)



# Q7: Why are you not able to hire the staff members you need? (Select all that apply.)

ANSWER CHOICES	RESPONSES	
No applicants	66.67%	12
No qualified applicants	27.78%	5
Competition with other employers	50.0%	9
Non-competitive wages and benefits	88.89%	16
Unable to hire 16- and 17-year- olds	11.11%	2
Other (specify)	11.11%	2
TOTAL		46

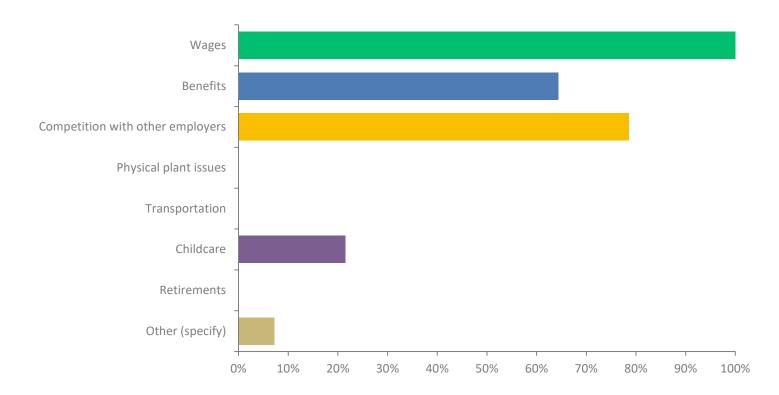
#### Q8: How difficult is it to retain staff members?



#### Q8: How difficult is it to retain staff members?

ANSWER CHOICES	RESPONSES	
Very easy	0%	0
Easy	0%	0
Neither easy nor difficult	22.22%	4
Difficult	77.78%	14
Very difficult	0%	0
TOTAL		18

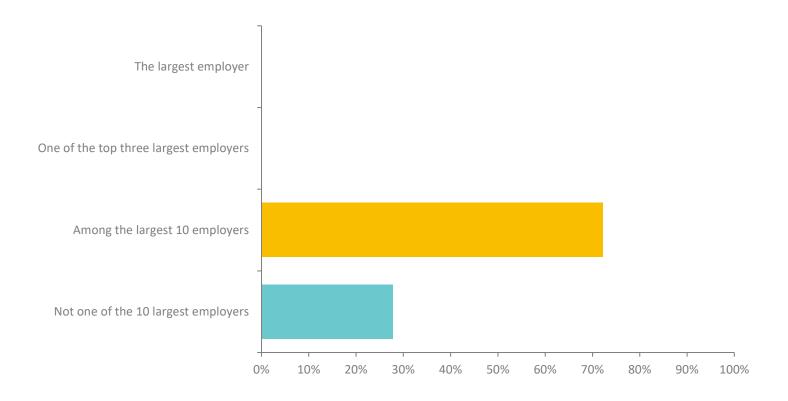
#### Q9: Why is it difficult to retain staff members? (Select all that apply.)



### Q9: Why is it difficult to retain staff members? (Select all that apply.)

ANSWER CHOICES	RESPONSES	
Wages	100%	14
Benefits	64.29%	9
Competition with other employers	78.57%	11
Physical plant issues	0%	0
Transportation	0%	0
Childcare	21.43%	3
Retirements	0%	0
Other (specify)	7.14%	1
TOTAL		38

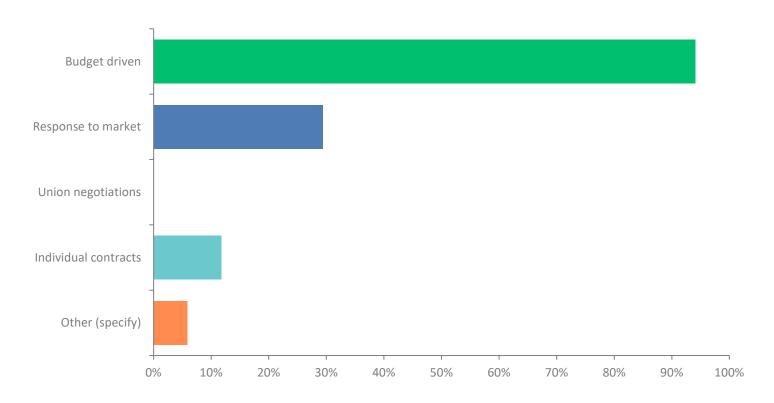
# Q10: When considering the largest employers in your community, is your organization:



# Q10: When considering the largest employers in your community, is your organization:

ANSWER CHOICES	RESPONSES	
The largest employer	0%	0
One of the top three largest employers	0%	0
Among the largest 10 employers	72.22%	13
Not one of the 10 largest employers	27.78%	5
TOTAL		18

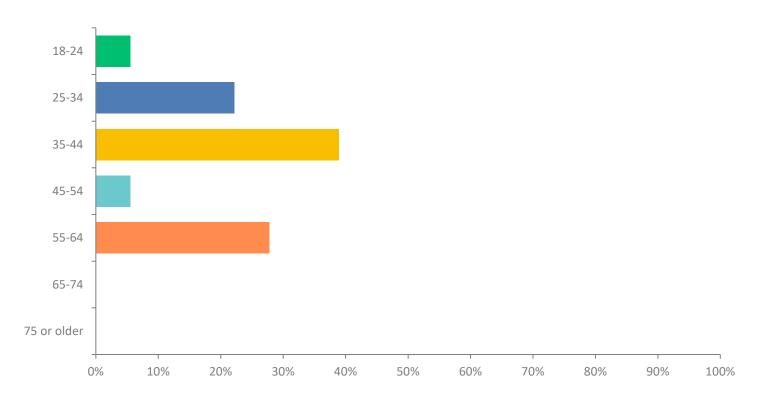
# Q11: How do you set wages and benefits for staff members? (Select all that apply.)



# Q11: How do you set wages and benefits for staff members? (Select all that apply.)

ANSWER CHOICES	RESPONSES	
Budget driven	94.12%	16
Response to market	29.41%	5
Union negotiations	0%	0
Individual contracts	11.76%	2
Other (specify)	5.88%	1
TOTAL		24

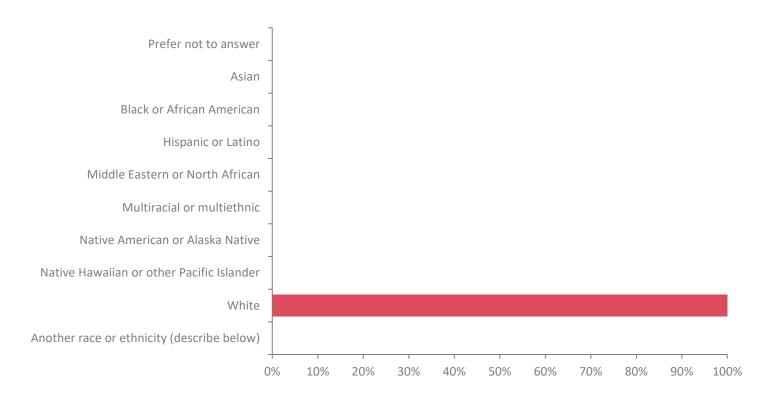
### Q12: What is your age?



# Q12: What is your age?

ANSWER CHOICES	RESPONSES	
18-24	5.56%	1
25-34	22.22%	4
35-44	38.89%	7
45-54	5.56%	1
55-64	27.78%	5
65-74	0%	0
75 or older	0%	0
TOTAL		18

#### Q13: What is your race or ethnicity?





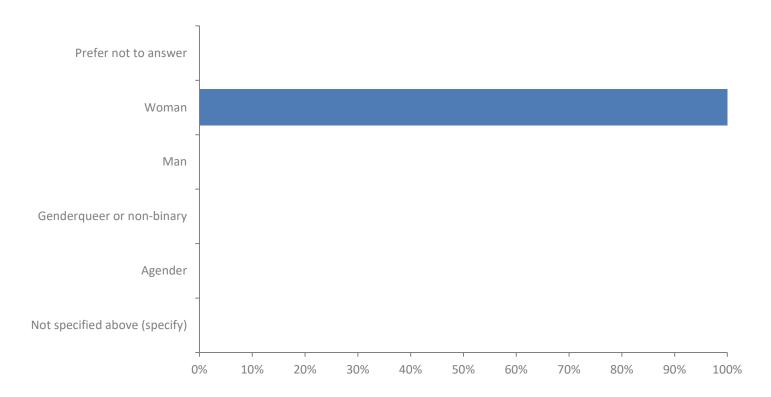
# Q13: What is your race or ethnicity?

Answered: 18 Skipped: 1

Powered by

ANSWER CHOICES	RESPONSES	
Prefer not to answer	0%	0
Asian	0%	0
Black or African American	0%	0
Hispanic or Latino	0%	0
Middle Eastern or North African	0%	0
Multiracial or multiethnic	0%	0
Native American or Alaska Native	0%	0
Native Hawaiian or other Pacific Islander	0%	0
White SurveyMonkey	100%	18

### Q14: What is your gender identity?





# Q14: What is your gender identity?

ANSWER CHOICES	RESPONSES	
Prefer not to answer	0%	0
Woman	100%	18
Man	0%	0
Genderqueer or non-binary	0%	0
Agender	0%	0
Not specified above (specify)	0%	0
TOTAL		18