

How to apply for a trainer/second (corner) license

Revised April 26, 2023

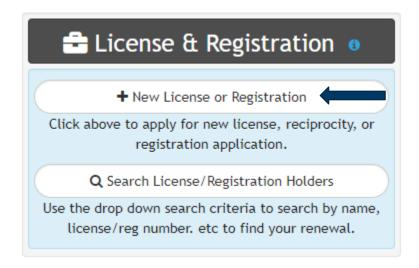
How to apply for a license

To apply for a license:

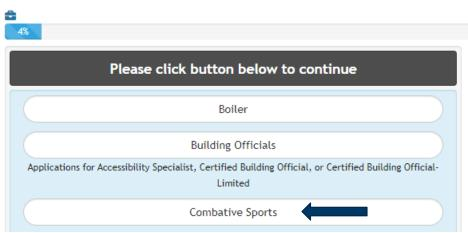
- 1. Visit https://ims.dli.mn.gov/ims/ (Chrome browser preferred)
- 2. Click "Continue as Guest"



3. Click "New License or Registration"



- 4. Click "Combative Sports"
 - + License or Registration Type



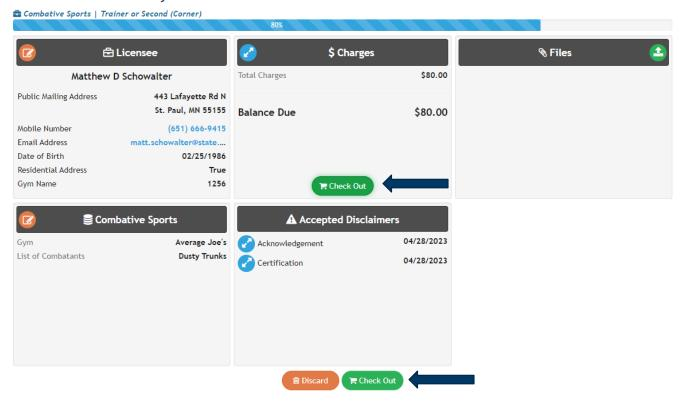
- 5. Click on the "Trainer or Second (Corner)" license type
 - **+** Select a License Type



- 6. Read the acknowledgement and click "I Accept".
- 7. Enter all of your personal information and then click on "Next" at the bottom right.
- 8. Enter the name of the gym and combatants you will be working with then click on "Next"
- 9. Upload files page. You may click "Skip" to proceed to the next step.
- 10. Read the certification notice and then click "I Accept".

11. Review all of your information and then click on "Check Out"

License Summary



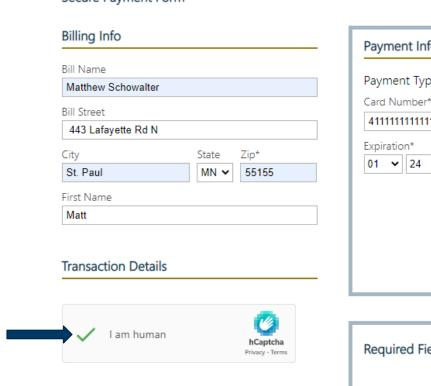
12. Click on "Pay"

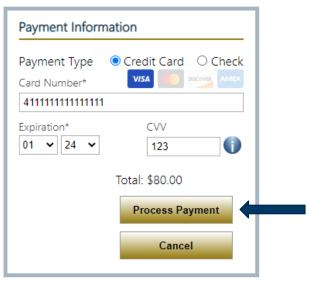


13. Enter your credit card information, check the box next to "I am human", and click on "Process Payment"

Intuitive Municipal Solutions

Secure Payment Form







Contact

If you need assistance, please contact Matt Schowalter:

• Email: <u>matt.schowalter@state.mn.us</u>

• Call: 651-666-9415